
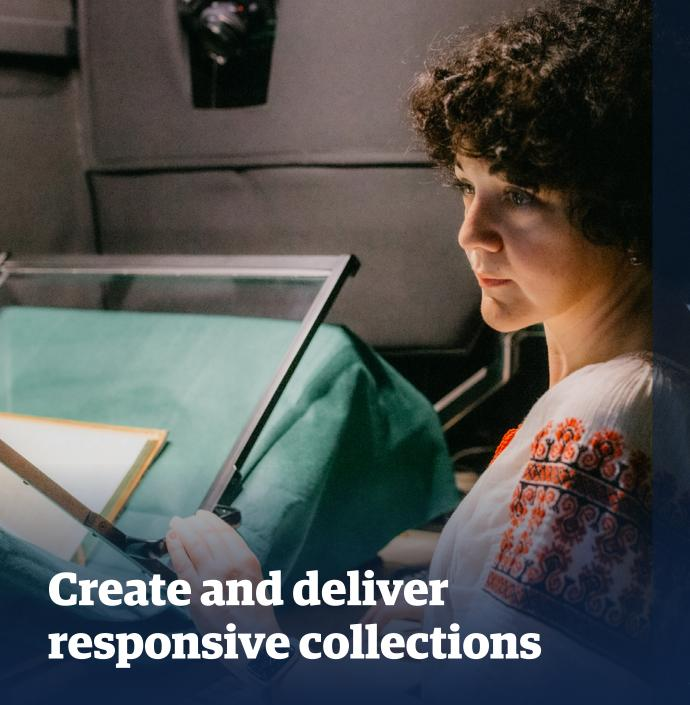
**UBC LIBRARY** 

# 2022/23 Senate Report









3.8M

**TOTAL E-BOOKS** 

5.6M

TOTAL PHYSICAL
ITEMS

UBC LIBRARY E-RESOURCE USAGE\*

79,744

UNIQUE VISITORS

**7M** 

**NUMBER OF LOGINS** 

89

AVERAGE LOGINS
PER USER

#### Student eResource logins, grouped by Faculty\*

Faculty	Unique users	Number of logins	Average logins per user
Faculty of Arts	21,119	2,394,788	113
Faculty of Science	13,166	971,796	74
Faculty of Applied Science	8,979	605,806	67
Faculty of Education	6,681	569,810	85
The Sauder School of Business	6,011	244,201	41
Faculty of Medicine	4,352	452,764	104
Faculty of Land and Food Systems	2,676	185,844	69
Faculty of Forestry	2,035	195,212	96
Faculty of Pharmaceutical Sciences	1,665	388,928	235
Peter A. Allard School of Law	1,006	62,251	62
Faculty of Dentistry	620	51,115	82
Faculty of Graduate Studies and Postdoctoral Studies	117	20,175	172
Unknown, other	3,785	206,769	55

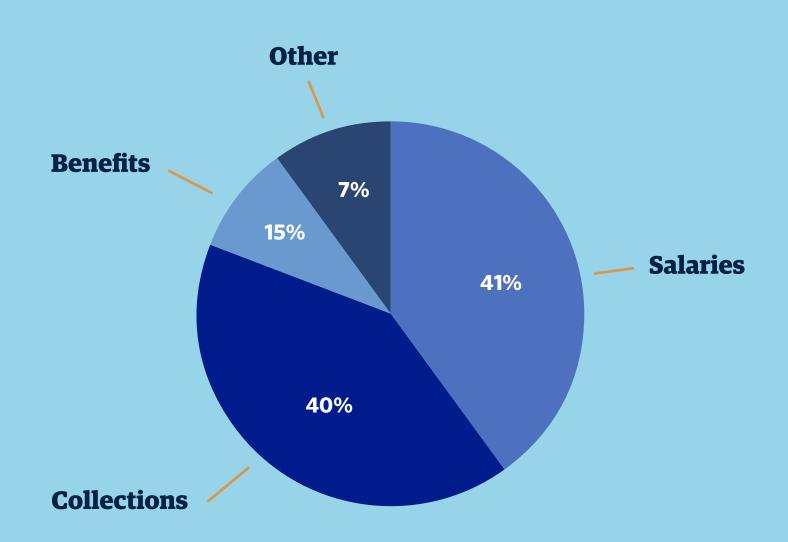
<sup>\*</sup>BASED ON DATA FOR 10 MONTHS IN FY 2022/23



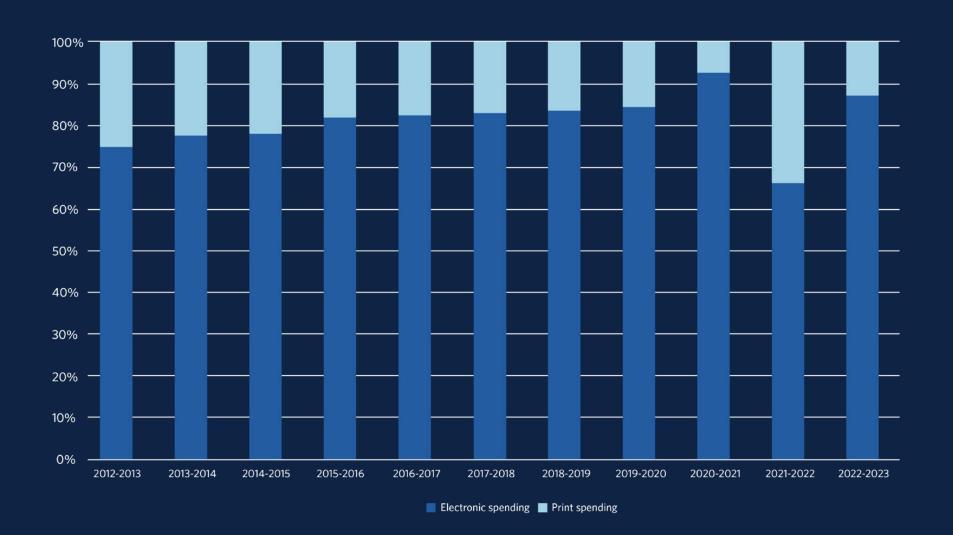




### **Library Expenditures 2022-2023**



# Collections | Spending 2022-2023



## **Collections | Budget**

840 of collections budget spend on USD purchases

= 16% loss in buying power



